



Disclaimer

This presentation contains forward-looking statements. Forward-looking statements are statements that are not historical facts; they include, inter alia, statements about Commerzbank's beliefs and expectations and the assumptions underlying them. These statements are based on plans, estimates, projections and targets as they are currently available to the management of Commerzbank. Forward-looking statements therefore speak only as of the date they are made, and Commerzbank undertakes no obligation to update any of them in light of new information or future events. By their very nature, forward-looking statements involve risks and uncertainties. A number of important factors could therefore cause actual results to differ materially from those contained in any forward-looking statement. Such factors include, among others, the conditions in the financial markets in Germany, in Europe, in the United States and elsewhere from which Commerzbank derives a substantial portion of its revenues and in which it hold a substantial portion of its assets, the development of asset prices and market volatility, potential defaults of borrowers or trading counterparties, the implementation of its strategic initiatives and the reliability of its risk management policies.

In addition, this presentation contains financial and other information which has been derived from publicly available information disclosed by persons other than Commerzbank ("external data"). In particular, external data has been derived from industry and customer-related data and other calculations taken or derived from industry reports published by third parties, market research reports and commercial publications. Commercial publications generally state that the information they contain has originated from sources assumed to be reliable, but that the accuracy and completeness of such information is not guaranteed and that the calculations contained therein are based on a series of assumptions. The external data has not been independently verified by Commerzbank. Therefore, Commerzbank cannot assume any responsibility for the accuracy of the external data taken or derived from public sources.

Copies of this document are available upon request or can be downloaded from https://www.commerzbank.de/en/hauptnavigation/aktionaere/investor_relations.html



Agenda

1 Commerzbank Q2 2018 results	Slide 3
2 Commerzbank capital management and funding	Slide 11
Appendix	Slide 18



1 Commerzbank Q2 2018 results



Strategy progressing – Q2 operating result €389m

Highlights H1 2018



Commerzbank 4.0 strategy achievements

- Net new customer growth and increased loan volumes in PSBC and CC
- > Significant simplification milestone reached with agreement on sale of EMC
- Digitalisation ratio at 56% with 3 journeys already finished



H1 operating result of €689m vs. €505m in H1 2017

- > Underlying revenues increased 4% to €4.5bn driven by €160m increase in PSBC
- > Risk Result of €-161m benefits from strong risk profile and benign credit environment
- Expenses of €3.7bn reflect ongoing investments and €187m bank levy booked in H1



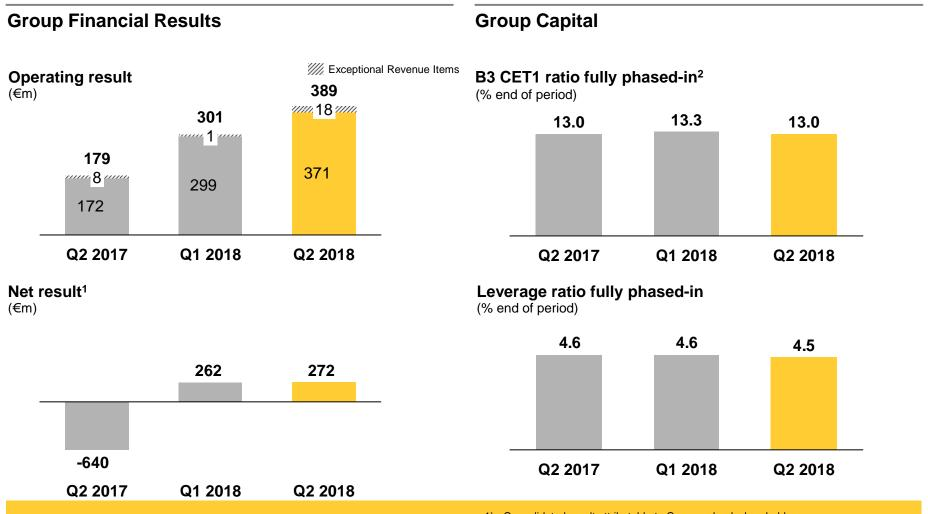
Strong balance sheet and healthy risk profile

- CET1 ratio of 13.0% reflecting targeted loan growth leverage ratio at 4.5%
- Strong risk profile with improved NPL ratio of 0.9% maintained
- > €10ct per share accrued for dividend



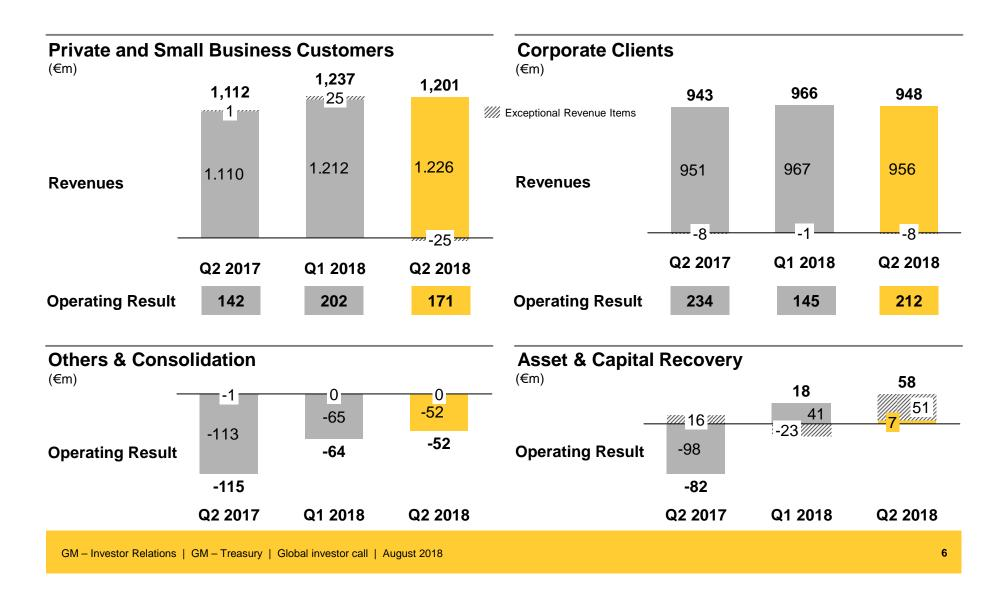
Key financial figures at a glance

GM – Investor Relations | GM – Treasury | Global investor call | August 2018



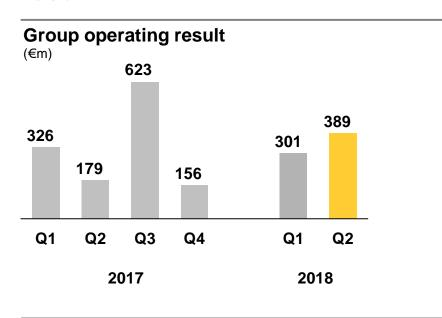


Revenues and operating results of Commerzbank divisions





Improved operating result thanks to revenue growth and benign risk result



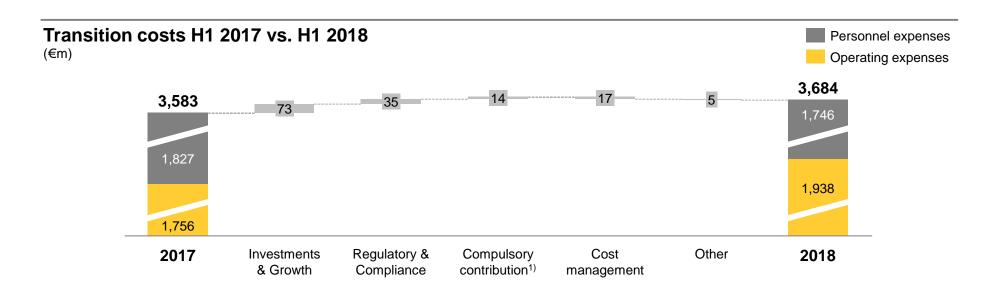
in €m	Q2 2017	Q1 2018	Q2 2018	H1 2017	H1 2018
Revenues	2,064	2,314	2,221	4,450	4,534
Exceptional items	8	1	18	115	19
Revenues excl. exceptional items	2,056	2,312	2,203	4,335	4,515
o/w Net interest income	1,009	1,071	1,186	2,068	2,258
o/w Net commission income	779	797	765	1,666	1,562
o/w Net fair value result	281	382	226	563	607
o/w Other income	-13	62	26	39	89
Risk result (2017: LLP)	-167	-77	-84	-362	-161
Operating expenses	1,718	1,936	1,748	3,583	3,684
Operating result	179	301	389	505	689
Impairments on goodwill and other intangible assets	-	-	-	-	-
Restructuring expenses	807	-	-	807	-
Taxes on income	-13	5	94	67	99
Minority interests	25	34	23	45	57
Net result¹	-640	262	272	-414	533
CIR (%)	83.2	83.7	78.7	80.5	81.3
Net RoTE (%)	-9.8	4.2	4.3	-3.2	4.3
Operating return on CET1 (%)	3.1	5.3	6.9	4.3	6.1

1) Consolidated result attributable to Commerzbank shareholders

- > Underlying revenues €180m higher vs. H1 2017 thereof €146m contribution of Q2 2018 vs. Q2 2017
- Q2 2018 vs. Q2 2017 increase driven by NII (+€177m) with consumer finance contributing €124m
- > H1 net result of €533m benefiting from a low tax rate of 14%



Further investments in digitalisation and higher regulatory costs

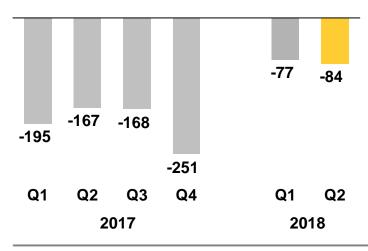


- > Higher investments in digitalisation and technology, and for the separation of EMC
- > Increased costs for regulatory requirements (mainly running costs as well as depreciation for regulatory projects such as MiFIR / MiFID II and IFRS 9)
- > Cost Management driven by FTE reduction in Commerzbank AG temporarily affected by intensified sourcing
- Other includes €27m increased depreciation resulting from higher investments in digitalisation and technology



Low risk result (IFRS 9) reflecting portfolio quality and credit environment

Risk Result (Provisions for loan losses in 2017) (€m)



Risk Result divisional split

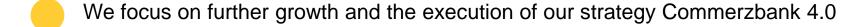
Risk Result in €m	Q2 2017	Q1 2018	Q2 2018	H1 2017	H1 2018
Private and Small Business Customers	-43	-52	-70	-75	-121
Corporate Clients	-33	-23	-33	-76	-56
Asset & Capital Recovery	-92	-	14	-211	13
Others & Consolidation	-	-2	5	-	3
Group	-167	-77	-84	-362	-161
NPL in €bn					
Private and Small Business Customers	1.7	1.8	1.8	1.7	1.8
Corporate Clients	2.8	2.1	1.9	2.8	1.9
Asset & Capital Recovery	2.0	0.3	0.2	2.0	0.2
Others & Consolidation	-	-		-	-
Group	6.5	4.2	4.0	6.5	4.0
Group NPL ratio (in %)1	1.5	1.0	0.9	1.5	0.9
Group CoR (bps) ²	16	7	7	16	7

- > PSBC and CC continue to benefit from the stable German economy and quality of our loan book
- CC and ACR profit from write backs of €69m in H1
- > PSBC reflects transfer of consumer finance portfolio on own balance sheet in Q3 2017 and corporate business in mBank



Objectives and expectations for 2018

FY 2018 – Outlook



We expect higher underlying revenues on Group level with PSBC exceeding and CC below 2017

We will manage our cost base at ~€7.1bn

We expect a Risk Result under the IFRS 9 regime of less than €500m

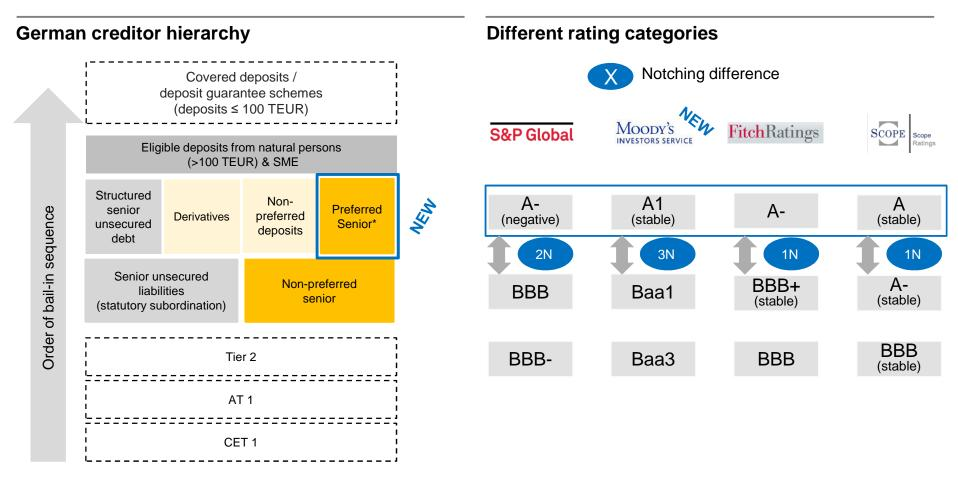
We aim to pay a dividend of €20ct per share for the financial year 2018



2 Commerzbank capital management and funding



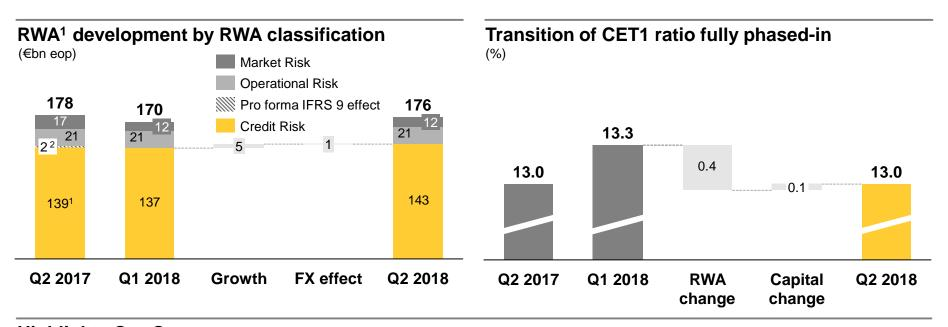
German creditor hierarchy – Commerzbank Ratings



^{*}New preferred and non-preferred senior: after implementation of BRRD Article 108 into §46f KWG



Capital ratio of 13.0% reflects increase of RWA largely due to loan growth

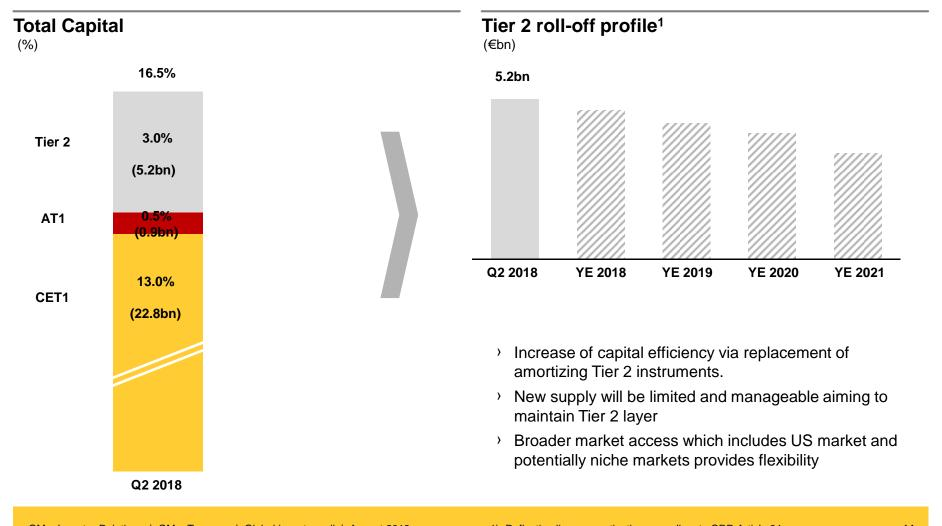


Highlights Q-o-Q

- > Q2 CET1 ratio of 13% reflects credit RWA growth
- Increase of Credit Risk RWA driven by increased lending in core segments including larger short-term acquisition finance transactions
- > Slight increase of capital including net result of Q2 2018 incorporating €10ct per share for dividends YTD



Total Capital – Development of Tier 2



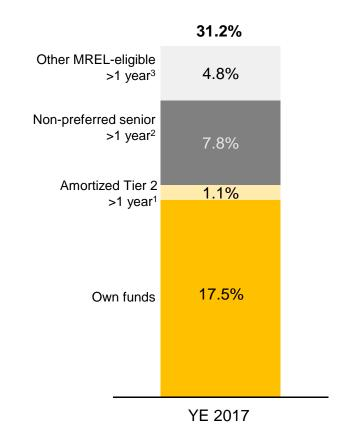


Commerzbank's issuance strategy consistent with MREL requirement

MREL requirement

- In June 2018, Commerzbank has received the formal MREL requirement on a consolidated basis calibrated based on data as of 31 December 2016
- The minimum requirement in terms of RWA is 27.27%. This is in line with SRB policy.
- The MREL requirement contains a transitional period and is to be complied with after 30 June 2020
- As of 31 December 2017 Commerzbank fulfils the future MREL requirement with a MREL ratio of 31.2% of RWA (including IFRS-9 effects)
- Current issuance strategy consistent with the requirement

MREL ratio (including IFRS-9 effects) (% of RWA)



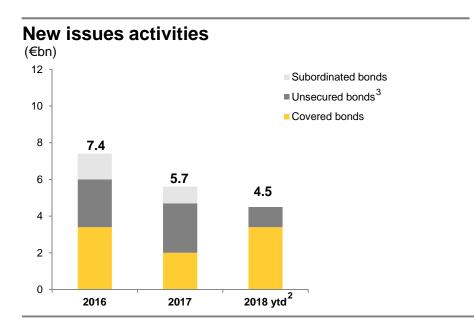
¹⁾ Add-back of regulatory amortized Tier 2 instruments with maturity > 1 year

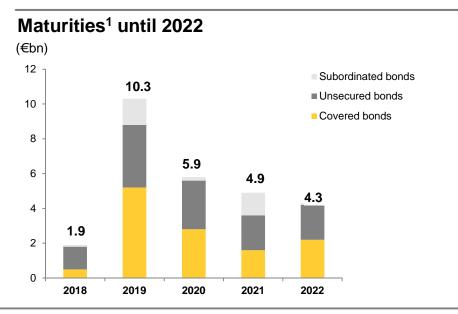
²⁾ According to §46f KWG

³⁾ mBank senior unsecured; non-covered / non-preferred deposits; other



Diversification of funding sources





- Issuance requirements 2018 below €10bn
- › Over €3bn covered bonds issued to support funding
- Well balanced profile, manageable maturity profile
- Moderate roll-off due to long durations

- 2) as of June 30th, 2018 values based on trade date
- 3) Unsecured bonds with majority of non-preferred senior bonds

16



Key elements of our capital management and funding

Covered Bonds in the form of mortgage-backed Pfandbriefe are our most cost-efficient strategic funding instrument in line with PSBC business strategy.

Preferred senior will be used as unsecured instrument for refinancing of our strategic growth and to the extent we are allowed for MREL purpose.

Non-preferred senior is expected to be rolled-over at current volume to support the A-rating of our preferred senior instruments and client products.

Tier 2 is managed at a layer comfortably above the amount of 2% recognised in regulatory Total Capital.



Appendix

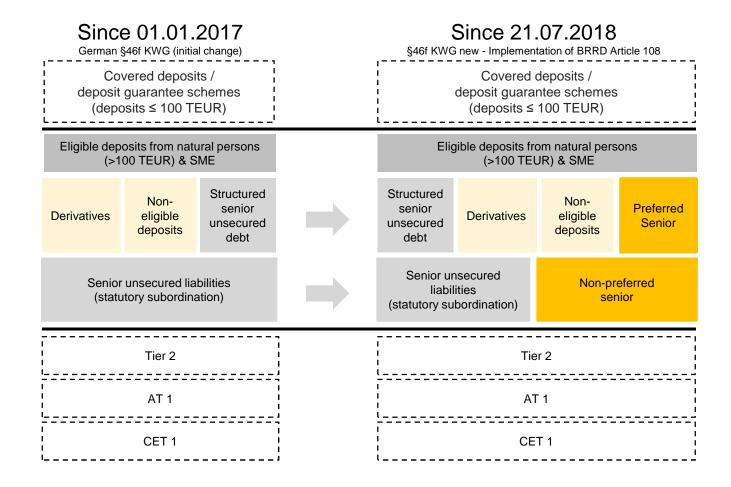


Commerzbank financials at a glance

Group	Q2 2017	Q1 2018	Q2 2018	H1 2017	H1 2018
Operating result (€m)	179	301	389	505	689
Net result (€m)	-640	262	272	-414	533
CET1 ratio Basel 3 fully phased-in (%) 1	13.0	13.3	13.0	13.0	13.0
Total assets (€bn)	487	470	488	487	488
RWA B3 fully phased-in (€bn)	178	170	176	178	176
Leverage ratio (fully phased-in) (%)	4.6	4.6	4.5	4.6	4.5
Cost/income ratio (%)	83.2	83.7	78.7	80.5	81.3
Net RoE (%)	-8.9	3.8	3.9	-2.9	3.8
Net RoTE (%)	-9.8	4.2	4.3	-3.2	4.3
Total capital ratio fully phased-in (%) 1	16.3	16.5	16.1	16.3	16.1
NPL ratio (in %)	1.5	1.0	0.9	1.5	0.9
CoR (bps)	16	7	7	16	7

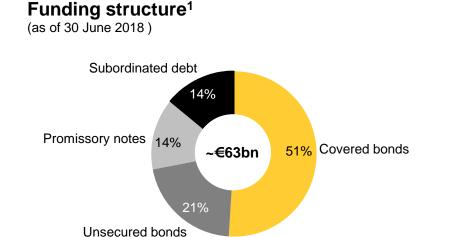


German creditor hierarchy – Implementation of BRRD Article 108



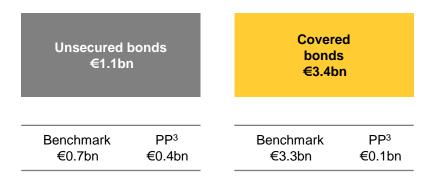


Capital markets funding activities H1 2018



Group Funding activities²

H1 2018 - Notional €4.5bn



- > €4.5bn issued in H1 2018 (average term approx. 8 years), with focus on longer tenors, thereof:
 - Pfandbrief benchmark bonds with maturities 5, 7 and 10 years with an aggregated volume of €3.0bn
 - Non-Preferred Senior transactions €0.5bn 10 years and CHF 100m 7 years
 - mBank with CHF 180m 4 years Senior Unsecured and mBank Hipoteczny with € 300m 7 years covered bond
- Total funding volume for 2018 expected to be below €10bn
- 1) Based on balance sheet figures
- 2) Including mBank activities
- 3) Private Placements



Rating overview Commerzbank

As of 7 August 2018	S&P Global	MOODY'S INVESTORS SERVICE	Fitch Ratings	SCOPE Scope
Bank Ratings	S&P	Moody's	Fitch	Scope
Counterparty Rating/ Assessment ¹	А	A1/ A1 (cr)	A- (dcr)	-
Deposit Rating ²	A- negative	A1 stable	A-	-
Issuer Credit Rating (long-term debt)	A- negative	A1 stable	BBB+ stable	A stable
Stand-alone Rating (financial strength)	bbb+	baa2	bbb+	-
Short-term debt	A-2	P-1	F2	S-1
Product Ratings (unsecured issuances)				
"Preferred" senior unsecured debt	A- negative	A1 stable	A-	A stable
"Non-preferred" senior unsecured debt	BBB	Baa1	BBB+ stable	A- stable
Subordinated debt (Tier 2)	BBB-	Baa3	BBB	BBB stable

Rating events in Q2 2018

- > Moody's assigned the new Counterparty Risk Rating of "A2" in June 2018
- → S&P Global assigned the new Resolution Counterparty Rating of "A" in June 2018

Update in August 2018

- > **Moody's** upgraded counterparty risk rating, deposit rating and "preferred" senior unsecured debt rating to "A1" and subordinated debt rating to "Baa3" triggered by an uplift of the stand-alone Rating by 1 Notch to "baa2".
- Methodical change: issuer credit rating positioned at "preferred" senior unsecured rating level and increased therefore by 3 notches to "A1"

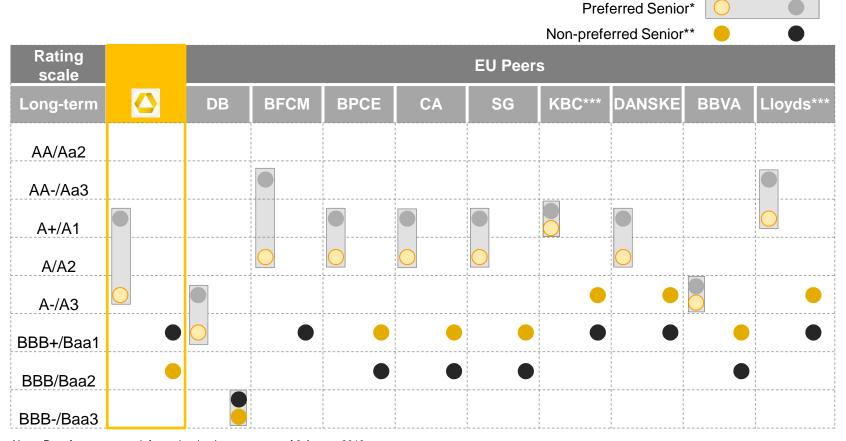
²⁾ Includes corporate and institutional deposits



Moody's

S&P

Rating Landscape – Preferred Senior & Non-Preferred Senior



Note: Data from company information / rating agency as of 3 August 2018.

^{*} Senior unsecured instruments that are either issued out of the Operating Company (e.g. UK bank) or statutorily rank pari passu with other senior bank claims like deposits or money market instruments (senior unsecured debt classification from Moody's, senior unsecured from S&P)

^{**} Senior unsecured instruments that are either issued out of the Holding Company (e.g. UK bank) or statutorily junior to other senior claims against the bank like deposits or money market instruments

^{***} Preferred senior = Operating Company, non-preferred senior = Holding Company.



For more information, please contact Commerzbank's IR team

Christoph Wortig (Head of Investor Relations)

P: +49 69 136 52668

M: christoph.wortig@commerzbank.com

Ansgar Herkert (Head of IR Communications)

P: +49 69 136 44083

M: ansgar.herkert@commerzbank.com

Institutional Investors and Financial Analysts

Michael H. Klein

P: +49 69 136 24522

M: michael.klein@commerzbank.com

Fabian Brügmann

P: +49 69 136 28696

M: fabian.bruegmann@commerzbank.com

Dirk Bartsch (Head of Strategic IR / Rating Agency Relations)

P: +49 69 136 22799

M: dirk.bartsch@commerzbank.com

Retail Investors

Simone Nuxoll

P: +49 69 136 45660

M: simone.nuxoll@commerzbank.com

ir@commerzbank.com www.ir.commerzbank.com